



State-of-the-art of longitudinal travel surveys A comparison of the MOP and MPN

Lisa Ecke

INSTITUTE FOR TRANSPORT STUDIES, KARLSRUHE INSTITUTE OF TECHNOLOGY (KIT)




MPN and MOP - Similarities and differences



















Incentive



Lottery ticket





Voucher & raffle

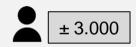
MPN and MOP - Similarities and differences



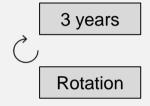








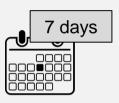
Duration of participation



Method

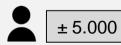


Reporting periode















Representativeness



Household

- Underrepresented in both panels
 - Single-households
 - Households without cars

Person

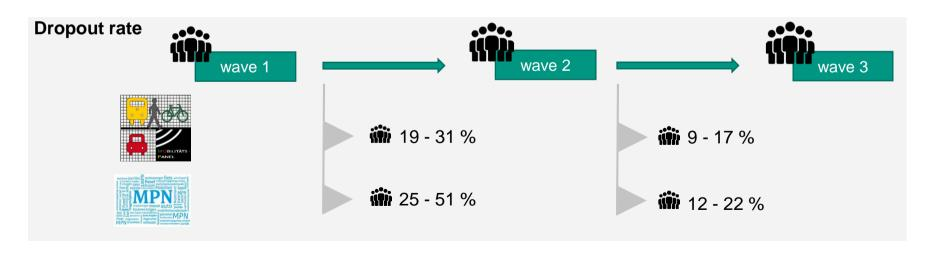
- Underrepresented in both panels
 - People younger than 25
 - Low educated people
 - Immigrants

- Having a rotation scheme does not influence representativeness.
- As long as all groups of interest are included in the sample, the problem of not having a fully representative sample is limited.
 - Weighting

(Non-random) Attrition



- Participants who are expected to report no longer report (unplanned exit) → Attrition between waves
- Influenced by several factors:
 - Survey design
 - Sampling frame
 - Level of motivation



(Non-random) Attrition

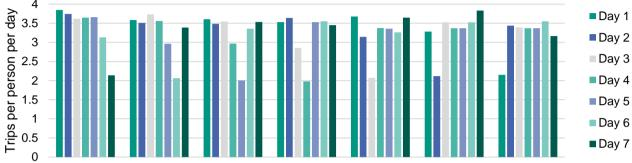


Category [%]	The second section of the		No. Delivers	
	Sample comp. 2017	Dropout- share (2017/2018)	Sample comp. 2017	Dropout- share (2017/2018)
Gender				
Male	45.1	45	50.5	51.7
Female	54.9	55	49.5	48.4
Age [years]				
< 24	13.2	16.5	10.7	13.4
25 - 34	16.8	19.4	7.1	8.3
35 - 44	16.5	18	10.9	13.2
45 - 54	15.2	12.9	18.2	18.2
55 - 64	17.2	12.4	25.6	20.9
> 65	21.1	20.8	27.5	26.1
Work status				
Employed	51	52.2	53.8	54.2
Housework, voluntary work or unkown	10	9.1	3.2	3
Student	11	12.9	10.3	12.9
Unemployed/ disabled	8.5	7.4	2.6	3.2
Retired	19.4	18.4	29.7	26.3
Unknown			0.4	0.5
Level of education				
Low	31.7	35.4	23.5	26.2
Medium	36.1	34.8	30.1	29.2
High	32.2	29.8	46.4	44.6

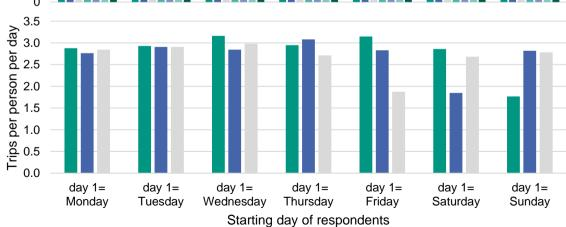
Diary fatigue











24.09.2020 Lisa Ecke

Conclusion



Concept

Differences in operation, design, methods, etc.

Representativeness

Underrepresentation of similar groups

Attrition

- Dropout rate: higher for the MPN
- Dropout share: Young & low educated drop out at a higher rate

Diary fatigue

- Not a big problem
- Small decline but not statistically significant

Measurment and understanding of intra-induvidual travel behaviour

Questions / Discussion



Thank you for your attention!



M.Sc. Lisa Ecke

Institute for Transport Studies
Karlsruhe Institute for Technology (KIT)

lisa.ecke@kit.edu www.ifv.kit.edu